

Library Happenings!

Pick up a book and you just might "Discover or rediscover the joy of reading"!




"The more that you read, the more things you will know. The more that you learn, the more places you'll go."-Dr Seuss



Need a book to Read? Come and browse the

shelves and try out our Reading Chair!

Need a laugh? Jump into the Treehouse series! Available in the Library now!



www.aneverydaystory.com

REVISION

STRATEGY TO TRY THIS WEEK

HYERLE'S THINKING MAPS

Useful for nearly everything.

Choose the right kind of map for the type of thinking you are doing – see below.



You can draw/write these maps on paper or create '3D' versions on a board. This is a L6 example of a double-bubble map, comparing the strengths and weaknesses of Germany in 1890.

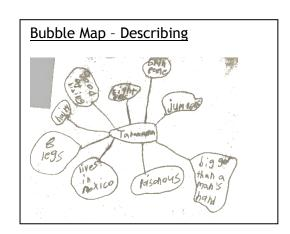
It is also colour coded; different colours for:


- The political system
- The economy
- The army
- Social stability.

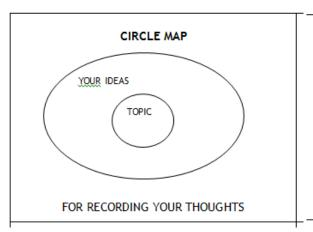
Why does it work?

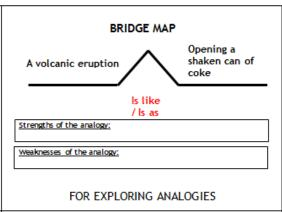
- Because you are using a specific shape of map for specific types of thinking, so it helps you to
 organise your thoughts, rather than just having lists of random information in your head.
- Because it creates a visual structure for thoughts you have written out, so it's more than one type of memory.

Because, if you use the frame, it can help you to plan essays, making sure your ideas are backed up with specific facts, examples or quotations.

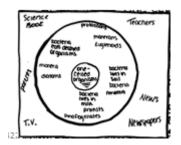








Around any map can be placed a frame, which is a metacognitive tool for showing where ideas come from, e.g. historical facts which gave you certain ideas, or quotations from books which reveal certain techniques of the author. For example:



These are just FOUR examples of maps – there are lots of others styles of maps. If you would like some other ideas, just come and see me in the Library.

Source: Jordan, A. (2013). Revision Strategies. Retrieved May 12, 2015, from http://www.tesaustralia.com/teaching-resource/Revision-Strategies-6332265/



Need Help?

Make sure you ask us for help. Happy Reading and Studying!

Mrs Owen – Teacher Librarian & Mrs Sweep – SAS Library